Preschool Shapes Packet

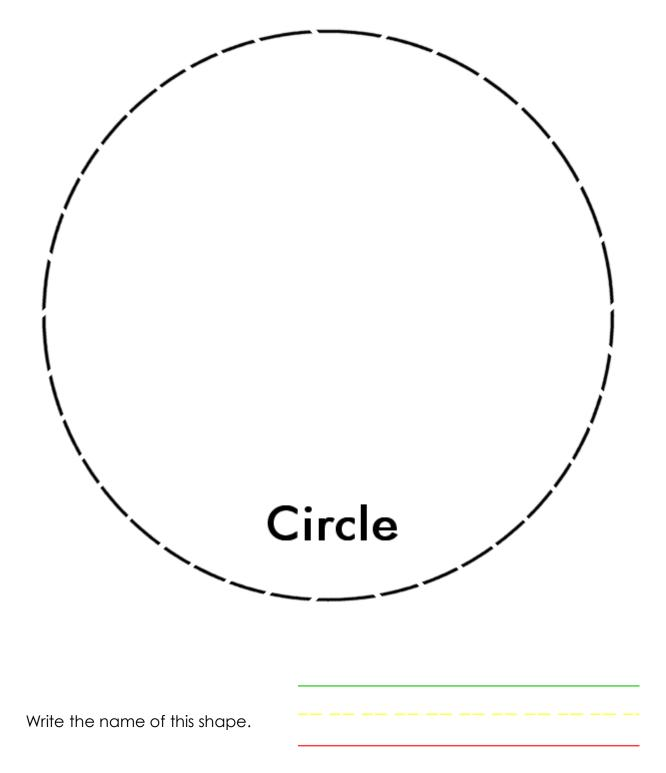
This packet includes a variety of worksheets that will help young children learn basic shapes, recognize patterns, and practice their fine motor skills.

I'm Learning About Shapes (introduce circle, trace, writing)	page 3	
I'm Learning About Shapes (introduce diamond, trace, writing)	page 4	
I'm Learning About Shapes (introduce pentagon, trace, writing)	page 5	
I'm Learning About Shapes (introduce oval, trace, writing)	page 6	
I'm Learning About Shapes (introduce rectangle, trace, writing)	page 7	
I'm Learning About Shapes (introduce triangle, trace, writing)	page 8	
I'm Learning About Shapes (introduce square, trace, writing)	page 9	
Match the Shapes (shape recognition, fine motor)	page 10	
Trace the Shapes (fine motor)	page 11	
Shape Patterns (recognizing patterns, fine motor)	page 12	
Shape Patterns (recognizing patterns, fine motor)	page 13	
Patterns (recognizing patterns, fine motor)	page 14	
Patterns (recognizing patterns, fine motor)	page 15	
Shape Patterns (recognizing patterns, fine motor)		
Trace the Shapes (colors, shapes, fine motor)	page 17	

The classroom teacher has permission to reproduce these worksheets with copyright information intact for classroom use only. The reproduction of any part of this packet for an entire school, grade level or school system is prohibited. Individuals may reproduce worksheets for their personal use only. No part of this packet may be stored, transmitted, copied (other than permissions noted above) or recorded in any form without the written consent of T. Smith Publishing.

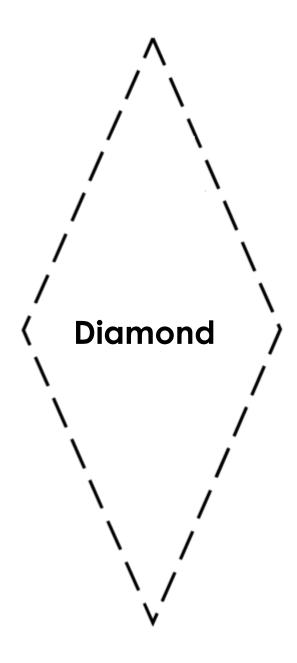
Name		

Trace the circle.



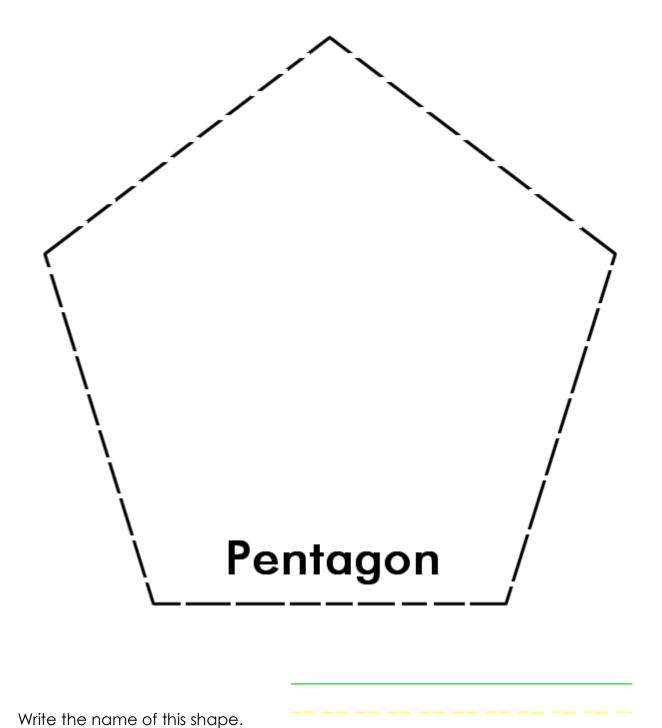
Name

Trace the diamond.



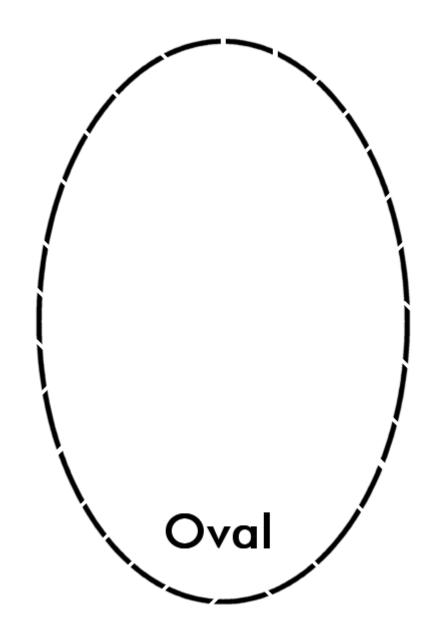
Write the name of this shape.

Trace the pentagon.




Name		

Trace the oval.



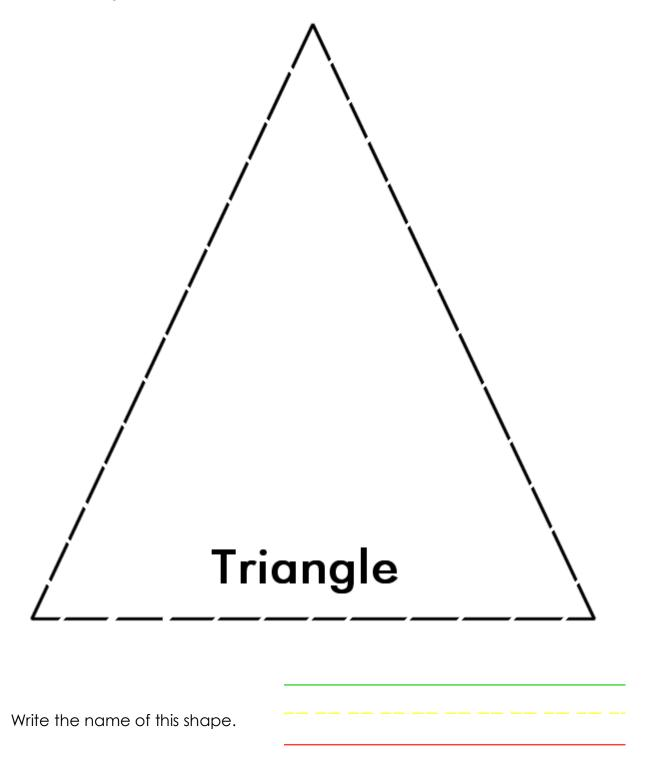
Write the name of this shape.

Trace the rectangle.



Write the name of this shape.

Trace the triangle.




Trace the square.

	!
	Ĺ
	Į.
į	
	- !
	i
į	
	i
<u></u>	!
	-
	ļ
į	
	i
	-
	Į.
Sauaro	
Square	i
Write the name of this shape	
Write the name of this shape.	

Match the Shapes

Draw a line between the two shapes that are the same.







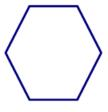




















Trace the Shapes

Trace each shape with a pencil or crayon. Draw the shape on the line.

\Diamond	\bigcirc	\bigcirc	\bigcirc	
\Diamond	\Diamond	\Diamond	\Diamond	

Shape Patterns

Complete each pattern by drawing the correct shape on the line.



Shape Patterns

Complete each pattern by drawing the correct shape on the line.




































































Patterns

Look at the patterns in each row. Draw the shape that comes next on the line.

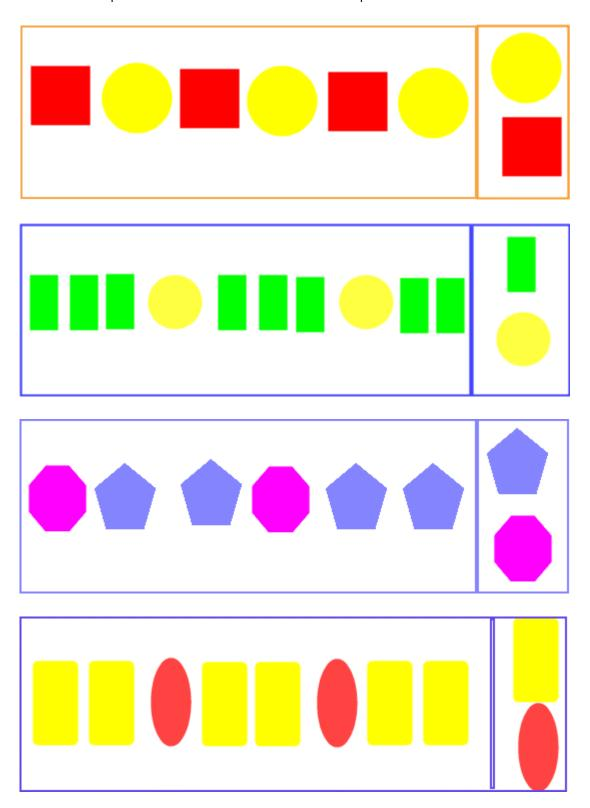


Name			

Patterns

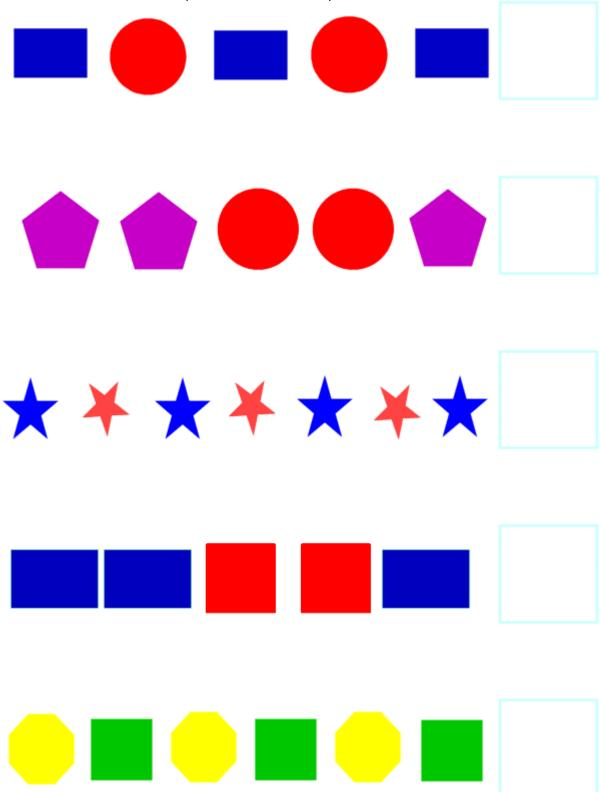
Look at the pattern in each box.

Circle the shape that would come next in the pattern.



Shape Patterns

Look at each row of shapes. Draw the shape that comes next in the box.



Name			

Trace the Shapes

Color the circle red.
Color the hexagon yellow.
Color the triangle orange.

Color the square blue. Color the rectangle green.

You are a star! Color the star your favorite color!

